

# Finding value as ICE melts

Auto parts makers have some difficult strategic decisions to make as they prepare for a post-ICE industry. Focus on EV parts? Exit traditional parts? Try to be the last man standing? Now is the time to act.

kpmg.com



## Introduction

The transition from vehicles powered by internal combustion engines (ICE) to electric vehicles (EVs) is accelerating, creating challenges and opportunities for companies across the industry. By 2030, EV production is expected to hit 30 million units per year.<sup>1</sup> In 2040, 37 percent of all vehicles on the road in the U.S. and Western Europe will be electric, KPMG estimates.

As EVs catch on, global production of ICE vehicles is expected to peak in the mid-2020s and then start to decline in Europe, the U.S., and China. Meanwhile, new approaches to design and manufacture EVs will limit the number of crossover components that work for all types of vehicles. Cars of all kinds may be built with fewer, more valuable parts—narrowing the opportunities for suppliers.

Profit pools, inevitably, will shift. As the market for ICE-related parts begins to shrink, investor interest would also likely decline. Valuations for ICE parts makers already lag those of EV parts manufacturers. This is an existential moment for the parts industry. Companies need to choose strategies to survive and thrive as the industry transitions. They must quickly make decisions that could fundamentally alter their businesses—exiting some segments, investing in new ones, divesting assets, winding down plants.

Leaders can start by taking a clear-eyed, dispassionate look at the business and act quickly. The companies that make the difficult decisions soonest will likely be best positioned to build value in a post-ICE market.

In this paper, we outline several strategic options for parts suppliers, ranging from divesting low-margin, low-growth businesses to playing the consolidator becoming the efficient "last man standing" in a declining ICE parts business. We offer a framework for evaluating the impact of EVs on specific kinds of parts businesses. Finally, we outline strategies to help companies profitably navigate operations as the world shifts away from ICE and that business ultimately becomes secondary to serving the needs of EV makers and buyers.

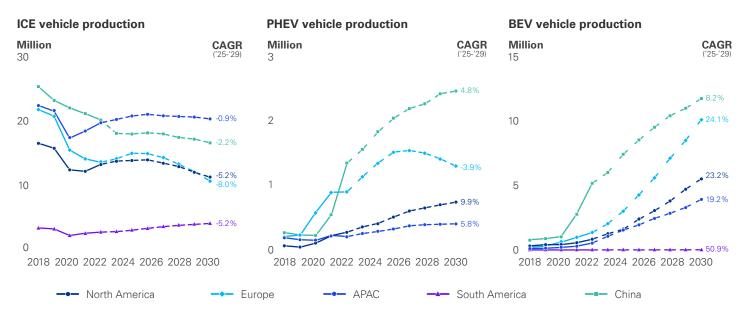
<sup>1</sup> Source: LMC dataset, KPMG analysis

© 2023 KPMG LLP, a Delaware limited liability partnership and a member firm of the KPMG global organization of independent member firms affiliated with KPMG International Limited, a private English company limited by guarantee. All rights reserved.



## The EV transition is here

KPMG analyses show that production of ICE vehicles could peak in Europe, North America, China, and the Asia-Pacific region by around 2025. Meanwhile, production of batteryelectric and plug-in hybrids will soar (Exhibit 1). We estimate that ICE production volumes could decline by 5 percent CAGR in North America in 2025 and 8 percent CAGR in Europe. In China, where 5 million EVs (battery electrics) were sold in 2022, ICE production has already begun to flatline.



#### Exhibit 1. ICE vehicle sales are expected to peak as electric models proliferate

Source: LMC, KPMG analysis

The profitability and value of auto parts manufacturers have already taken a hit. With limited growth prospects, analysts have consistently cut valuations on parts suppliers that are too concentrated in the ICE business, while rewarding those that are positioned to ride the EV hockey stick, such as battery suppliers. In our analysis of 9 years of enterprise value-to-revenue (EV/R) multiples for ICE-focused suppliers, KPMG found that since 2013 ICE-supplier EV/R has held steady, with some fluctuations, while EV/R grew by 51 percent for the rest of the market through 2021. (Exhibit 2).

Exhibit 2. Multiples for ICE-related companies have declined relative to the broader market



 $\ensuremath{\mathsf{EV/Revenue}}$  ratio of ICE focused companies vs. the global market

Sources: Aswath Damodaran, Professor of Finance at Stern School of Business, NYU, datahistory.com (47,913 companies across 135 countries), KPMG analysis

Given these realities, companies will face increasing pressure to rethink their strategy and pursue operating improvements, which will be needed regardless of the strategic path they choose. Suppliers that wait risk missing the boat with potential partners who could help them survive the industry shakeup or losing out on opportunities to build share. Although the market has sent a clear message to the industry about future asset risk, some investors still see pockets of under-appreciated value in suppliers that are willing to adapt to the new market realities created by the EV transition.



## **Navigating melting ICE**

To understand where individual parts companies can play in this rapidly shifting industry, it is critical to start with a realistic understanding of current strengths and vulnerabilities. Not all ICE suppliers are on equal footing, nor will they be equally affected by the EV transition. Makers of parts that go into all kinds of cars—seating, for example—may not be affected at all. Three factors will determine how soon and how much EV will impact your business:



What markets do you serve? Countries and regions where with mature markets and government-sponsored incentives are driving a more rapid shift to EV. Companies with heavy exposure in these regions should expect the operating environment to change rapidly. They will need to respond quickly and change their market strategy. Norway, for example, is the world's definitive leader in EV adoption and is ahead of its goal to eliminate all ICE vehicle sales by 2025.

### 02 Type of parts (ICE, electric, propulsion agnostic)

Do your current products work with EVs? A KPMG analysis of automotive subsystem manufacturing found that 68 percent of components can function in either vehicle type. Electronic power steering systems, for instance, are agnostic. ICE fuel system, obviously, are not (Exhibit 3). Evaluate your product mix to determine your path to value in both markets.

#### Exhibit 3. Nearly a third of automotive subsystems will only be relevant for ICE power trains.



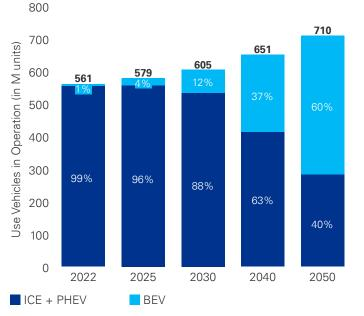
Source: KPMG analysis based on MarkLine definitions

### **O** Customer base (OEM or aftermarket)

How much of your business is original equipment vs. aftermarket? For the next 15 years, ICE vehicles will continue to dominate as a percentage of vehicles in operation (VIO), creating ample revenue opportunities for suppliers to OEMs and manufacturers of aftermarket parts. EVs will account for just 12 percent of VIO by 2030 (Exhibit 4). Still, companies should be mapping their value trajectory to paint a compelling picture for investors or future buyers.

### Exhibit 4. In 30 years, EVs will overtake ICE vehicles on the road in the U.S. and Western Europe.





Source: RBC Capital, KPMG analysis

Add to these factors other trends related to EV production such as light-weighting and greater use of giga presses (see "Product requirements are changing across automotive markets") and ICE suppliers have plenty to consider when deciding on future product and strategic direction.



### Product requirements are changing across automotive markets

Parts suppliers have more to consider than just the shift to EVs when evaluating the future viability of their products and strategies. New manufacturing methods are changing what components are made and how they are fabricated. Across vehicle types, the push for energy efficiency and sustainability is spurring the industry to design parts differently and more simply.

Light weighting, for example, involves substituting aluminum, carbon fiber, and other lightweight materials for heavy material such as steel. Light weighting is also important in EVs, to make up for the extra weight of batteries.

The development of machines like the giga press, enable vehicle makers to reimagine components and cast simpler parts. Tesla has pioneered the use of the giga press, the world's largest die casting machine, to make large single pieces for its vehicles, streamlining assembly in the process.

As design concepts change and parts are reimagined—especially those that today are heavy or overly complex—legacy parts companies may face: a market with fewer parts and simpler components.



## Determining how to play in a post-ICE world

For auto parts suppliers to find their optimum position in a changing market, they can use a two-step analysis. First, they should assess what market they are in, who is the competition, and how the shift to electric propulsion will impact plant-level economics.

### Market structure

**Define the market:** First, define your market at the component level. Does the component have viable substitutes? For a given component can the manufacturing processes be modified to serve both EV and ICE customers? Is capacity is easily shifted between the two?

**Define the geography:** Also consider geographic boundaries and the number of plants that serve your end market. If supply to your market is regional, consider that as the geographic boundary for the analysis of market structure.

**Define minimum scale:** What is the minimum efficient scale for your business? How many units must your plant produce to remain profitable? Consider whether demand might fall to this level in the next five years and your ability to shift capacity to continue operating profitably.

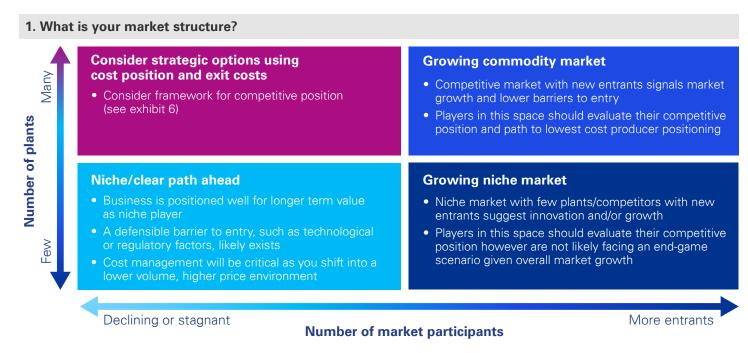
### Competitive position

Assess your cost position: A company that beats rivals on cost could continue to prosper, even as the market contracts. Do you have advantages in fixed or variable costs that allow your plant to operate at a lower efficient scale? Do you have the ability to flex your cost structure effectively to stay profitable despite declining demand?

**Estimate exit costs:** Exit costs will impact how and when an exit is possible and may impact how your competition responds to similar challenges. If you need to exit, how many entanglements and liabilities do you have--customer contracts, warranty commitments, future part availability commitments, labor or lease commitments, shared manufacturing facilities, etc.? These should all be considered as you evaluate your options.



#### **Exhibit 5. Plot your position**



Then evaluate at the strategic response that best fits your situation (Exhibit 6). For example, a manufacturer with low exit costs and a strong cost position should consider divesting to capture the most value ("Divest to improve returns," upper right). An efficient manufacturer that faces high exit costs, might do better playing the "last man standing"—consolidating more share in a shrinking market as competitors exit or fail.

#### Exhibit 6. Determine the appropriate strategy

#### 2. What is your competitive position?

Low	<ul> <li>Divest to exit</li> <li>If the strategic decision is to exit the business, divesting early can be an advantage—there could be a larger pool of willing buyers willing to pay a healthy multiple (e.g., "last man standing" players)</li> <li>Selling perimeter must be carefully considered to maximize value</li> </ul>	<ul> <li>Divest to improve returns</li> <li>While a strong cost position can enable continued operations despite a declining industry, divestiture may provide a higher return on capital</li> <li>Players in the "last man standing" category could represent a strong transaction partner due to their higher exit costs</li> </ul>
High Exit Cost	<ul> <li>Wind down</li> <li>If entanglements are too complex or there are other high exit costs, divestiture may not be a viable option. In such cases, the only option may be to wind down</li> <li>If standard divestiture is not an option potential to explore JV/Partnership to share wind down costs and harvest value</li> </ul>	<ul> <li>Last man standing</li> <li>A competitor in this situation has a strong position to be a market consolidator and absorb volume from participants seeking an exit</li> <li>It is critical to be able to flex costs as volume declines</li> <li>This is likely to be a transitory strategy, on the path to becoming a niche player or harvesting eventually</li> <li>Consider this route relative to your next best Return on Capital investment option</li> </ul>
	Disadvantaged Advantaged	cost position Advantaged

© 2023 KPMG LLP, a Delaware limited liability partnership and a member firm of the KPMG global organization of independent member firms affiliated with KPMG International Limited, a private English company limited by guarantee. All rights reserved.



### When to divest?

Determining the best time to sell assets can be tricky. Selling too soon may mean selling into a buyer's market. Waiting too long could mean the assets are no longer relevant. These decisions are particularly complicated for private equity investors, who typically have a six-year holding period for portfolio companies. Today, buyers should model the business 10 to 15 years out to estimate the exit multiples that the next buyer may be willing to pay. What looks like gold in the next six years could look like pyrite a decade from now. Timing does matter. A critical exercise is to identify potential inflection points for component markets as far out as possible and as soon as practical. What looks like a slow, manageable decline today may accelerate as faster EV adoption impacts even relatively insulated segments, such as aftermarket parts.<sup>2</sup> Companies that do this analysis early and decide on a course of action are more likely to preserve enterprise value and be well positioned to pursue new opportunities.

It's important to note that these strategies can be used in combination or sequentially. A supplier, for instance, might pursue a last-man-standing approach for a while, then shift to a niche strategy later on. Another approach could be to harvest cash flow in a market while working toward divesting or shutting down the business.

<sup>2</sup> See "Automotive aftermarket outlook," KPMG 2022

### Conclusion

Parts manufacturers have options as they face the challenges of adapting to a declining market for ICE products. Ultimately, the winners will be those that can recognize and assert leadership in segments with long-term profitability potential, while carefully managing costs as the ICE parts market shrinks. It will take courage and the ability to overcome institutional biases to assess the business soberly and determine what the long-term strategy should be.

## How KPMG can help

Faced with this epochal shift in the automotive industry, parts suppliers must confront with urgency an uncertain future and develop thoughtful plans of action to adapt. Leaders must carefully evaluate their business model, their organizational capabilities, and their ability to change with the markets to position themselves for a profitable tomorrow. Our KPMG Strategy team can help executives successfully navigate the challenge ahead by offering insights and applying innovation and analytics to build customer strategies for your company.



Active Portfolio Management

To evaluate buy/sell/ hold implications for existing lines of business



Analysis of industry structure, customers, and competition

To understand future opportunities for business



Performance Improvement

To transform the cost structure and focus of business to make them resilient to the changing landscape



Divestiture Services and corporate finance

To maximize the value of assets in a sales process

## Authors



**Todd Dubner** Principal, Advisory

Todd is a Principal in the KPMG Strategy practice. He has more than 25 years of experience in strategy and corporate. He currently primarily serves the automotive industry, providing consultation services to passenger and commercial vehicle original equipment manufacturers (OEMs), Tier 1 suppliers, and emerging players.



#### Ramahi Sarma-Rupavtarm Managing Director, Advisory

Ramahi leads the Active Portfolio Management function. In this role, he advises clients with complex business portfolios on improve/buy/sell decisions. He primarily focuses on multi-segment industrials and the automotive ecosystem.



Lenny LaRocca Partner, Advisory

Lenny is a KPMG Deal Advisory Partner and leads the automotive transaction practice. Lenny has 20 years of business experience and has worked on advised corporate and private equity clients on hundreds of transactions. He has deep experience with auto manufacturers, automotive supply chain, aftermarket, and distribution. He has led numerous global complex transactions.



David Royce Managing Director, Advisory

David is a managing director in Deal Advisory and Strategy, with more than 20 years of experience delivering strategies to win sustainable growth and market share. He has served Tier 1 auto suppliers in the U.S. and globally. He focuses on opportunities across strategy, corporate development, and mergers & acquisitions.

## Authors continued



**Tobias Naujoks** Partner, Advisory KPMG Germany

Tobias is a Partner in the KPMG Strategy practice and leads the German KPMG Strategy team. He brings more than 20 years of professional experience in consulting and various industries with a special focus on strategic transformations in the automotive and industrial sector.



**Benjamin Blume** Partner, Advisory KPMG Germany

Benjamin is a partner in the KPMG Strategy practice in Germany with more than 16 years of consulting experience. He focuses on strategic transformations in automotive industries.



#### Michael Vanacora Director, Advisory

Michael is a Director focused on portfolio and growth strategy focused on industrial markets. Prior to KPMG, Mike held roles leading strategy and corporate development for several manufacturing-focused organizations where he supported growth initiatives and deals across the full life cycle.

#### We would like to thank our contributors:

Yatin Agarwal, Bala Lakshman, and Aneesh Mediratta

#### For more information, contact us:

**Todd Dubner** *Principal, Advisory* +1 917 691 2322 tdubner@kpmg.com

David Royce Managing Director, Advisory +1 313 230 3000 droyce@kpmg.com

#### Ramahi Sarma-Rupavtarm

Managing Director, Advisory +1 617 216 5659 rsarmarupavtarm@kpmg.com

**Tobias Naujoks** Partner, Advisory KPMG Germany +49 172 1077429 tnaujoks@kpmg.com Lenny LaRocca

Partner, Advisory +1 810 962 9122 llarocca@kpmg.com

#### **Benjamin Blume**

Partner, Advisory KPMG Germany +49 160 3679577 bblume@kpmg.com

#### **Related thought leadership:**



Place your billion-dollar bets wisely



Automotive aftermarket outlook

Some or all of the services described herein may not be permissible for KPMG audit clients and their affiliates or related entities.

#### kpmg.com/socialmedia



© 2023 KPMG LLP, a Delaware limited liability partnership and a member firm of the KPMG global organization of independent member firms affiliated with KPMG International Limited, a private English company limited by guarantee. All rights reserved.

The KPMG name and logo are trademarks used under license by the independent member firms of the KPMG global organization.

The information contained herein is of a general nature and is not intended to address the circumstances of any particular individual or entity. Although we endeavor to provide accurate and timely information, there can be no guarantee that such information is accurate as of the date it is received or that it will continue to be accurate in the future. No one should act upon such information without appropriate professional advice after a thorough examination of the particular situation.

DASD-2023-11887