



KPMG ambulatory access analytics—It's about the data

Quantifying the value of capturing unmet patient demand and hidden provider capacity



Healthcare systems and medical groups have been tackling access improvement initiatives to remove historically restrictive scheduling practices and reduce the time it takes to get an appointment.

Many organizations are focusing on opening capacity and implementing guided scheduling to enable scheduling accuracy and patient self-service capabilities.

Often winning the hearts and minds of physicians, nurses, and staff around changing scheduling practices is difficult. Physician practices tend to be very busy places; it can be hard to convince practice leadership that there is an opportunity to improve access or reduce frustrating no shows and late cancellations that lead to unused capacity, ironically caused by long lag times due to poor access.

In our work helping clients transform their access operations, KPMG has found that one of the most valuable ways to change people's minds has been by providing them with a picture of what is really happening with their time. From better understanding provider allocation of time to identifying how open or fractured a specialty's or practice's scheduling templates are, datadriven insights tend to move the needle on convincing people there is real opportunity to improve performance. Quantifying the dollar value of the opportunity can help fund access transformation engagements and engage physicians to drive change.

KPMG offers an access analytics platform built using Tableau that ingests historical* scheduling data from any practice management system and produces dynamic dashboards to drive insights into unmet demand, latent capacity, and the associated opportunity. The insights are built from the lowest level of appointment information so you can reconstruct what happened in a specific slot on a template, or how an appointment changed.

Insights are provided first at a summary level to point organizations in the direction to where greatest opportunity exists. From there you can drill down and/ or filter on many different data elements to inform prioritization and re-design efforts.

Examples of opportunities and challenges detected via access analysis



of provider templated session time is filled with patient visits

While still having...



of the time goes unused due to blocked time and appointments not completed or scheduled (future slots)

Having...



day(s) media lag time for new patient visits and losses per year of up to...

119k Potential visits due to demand opportunity

380K potential visits due to access opportunity

143K potential visits due to provider schedule optimization

For a total opportunity of...



Potential additional visits per year representing an increase of...

volume increase

^{*}Typically, at least one and up to three years of data is ideal for analytics purposes

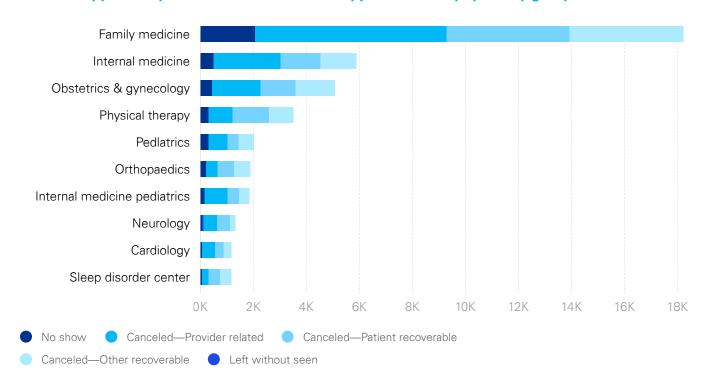
Understanding demand opportunity

KPMG defines demand opportunity as recoverable appointments that were canceled or lost due to manageable or avoidable reasons. For example, patient driven cancelations or no shows that are recoverable by reducing "lag" times for appointments, improving appointment reminder processes, or by offering patients transportation services. Provider "bumps" can also lead to lost patients and can be recoverable through improving

front-end revenue cycle or improving flexibility for load balancing patients across providers.

The access analytics platform enabled by Tableau allows you to model the financial impact of recovering a portion of those lost, canceled or no-show appointments, based on assumptions of how much you might be able to recover and your average reimbursement rate. You have the flexibility to model at an overall level or at a specialty group level.

Demand opportunity—Potential recoverable # appointments by specialty group



Demand opportunity—Potential additional revenue (\$) by demand opportunity category

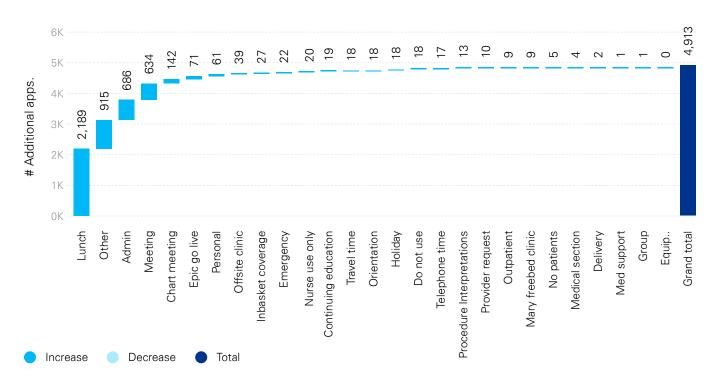


Uncovering capacity drivers

KPMG looks at optimization opportunity as places where unavailable time on scheduling templates could potentially be converted to available patient-facing time. For example, time blocked by providers for meetings,

travel time, telephone time, and chart review are important to the operations of the practice but could potentially be optimized to create more time to see patients. Similar to demand, capacity opportunity can be looked at with different views—e.g., by specialty or provider type.

Optimization opportunity—Potential additional appointments by manageable reason



Exploring the data

There are multiple dashboards that have been developed to help you explore your scheduling data to see impacts of current schedule design and practices on your accessibility. Some examples include:


- Provider Schedule Optimization: Shows what physicians are doing in their schedule when they are not seeing patients, analyzes existing, templated time
- Provider Access Opportunity: Compares total available time on a schedule vs scheduled time; can help to identify sub-optimal scheduling practices
- Encounter Analysis: Shows what is going on with your encounters including what is driving cancelation rates by patient type or practice; provides a view by department/provider of what is happening with their schedules
- Utilization Analysis: Places providers into 1 of 4
 quadrants based on their percent of time available vs
 percent of time filled; e.g., demonstrates who has
 reduced patient access because they offer very little
 time and are seeing few patients



- Provider Session Analysis: Shows session lengths across all practices; analyzes how a provider is structuring and using their sessions
- Provider Schedule Reports: Understand scheduling practices at an individual practice/ provider level and drill down to help inform template design

Conclusion

Often, redesigning templates and optimizing scheduling practices can improve patient access and give providers a better quality of life. With analytics to inform decisionmaking, your organization can take the guess work out of what is really driving access performance and begin to work toward sustainable change.



Contact us

For more information or to schedule a demo

Alex Obenauf

Managing Director, **Healthcare and Government Solutions**

T: 813-301-2016

E: aobenauf@kpmg.com

Michael A. Beaty

Partner, Healthcare and **Government Solutions**

T: 404-658-5063

E: mbeaty@kpmg.com

Neha Sachdeva

Managing Director, **Healthcare and Government Solutions**

T: 404 614-8716

E: nehasachdeva@kpmg.com

Some or all of the services described herein may not be permissible for KPMG audit clients and their affiliates or related entities.

kpmg.com/socialmedia











The information contained herein is of a general nature and is not intended to address the circumstances of any particular individual or entity. Although we endeavor to provide accurate and timely information, there can be no quarantee that such information is accurate as of the date it is received or that it will continue to be accurate in the future. No one should act upon such information without appropriate professional advice after a thorough examination of the particular situation

© 2023 KPMG LLP, a Delaware limited liability partnership and a member firm of the KPMG global organization of independent member firms affiliated with KPMG International Limited, a private English company limited by guarantee. All rights reserved. The KPMG name and logo are trademarks used under license by the independent member firms of the KPMG global organization. NDP471128-1A